

Education Funding Overview

# Georgia Budget & Policy Institute

Claire Suggs, Senior Education Policy Analyst June 6, 2014

### Who We Are

The Georgia Budget and Policy Institute produces research and state budget analysis to show ways Georgia can provide better education, health care and opportunity for everyone.



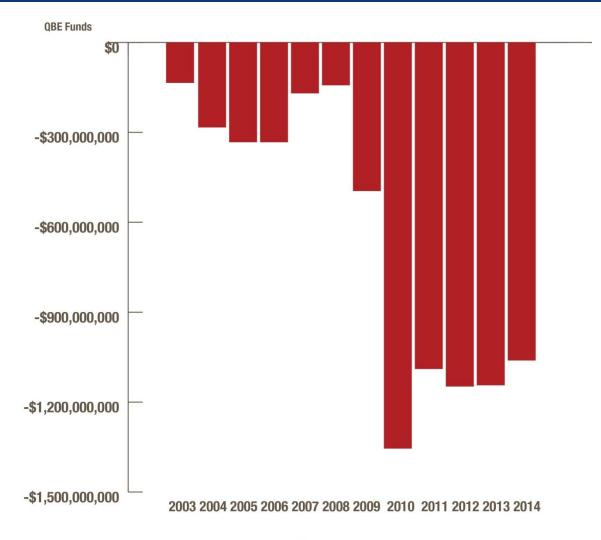
### **State Funding**

Since 2002 in Georgia:

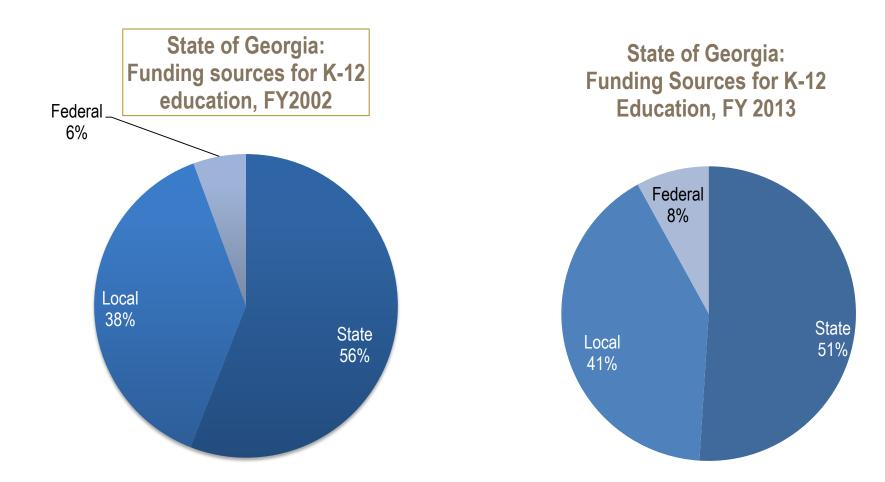
State funding per student has declined 15.3 percent

The percent of economically disadvantaged students climbed from 45 to 60 percent.

#### K-12 Formula Underfunded by \$1 Billion in 2014



#### Shifting responsibility for K-12 funding



### Local Funding

Between 2008 and 2012:

Tax digest fell 17.3 percent between 2008 and 2012.

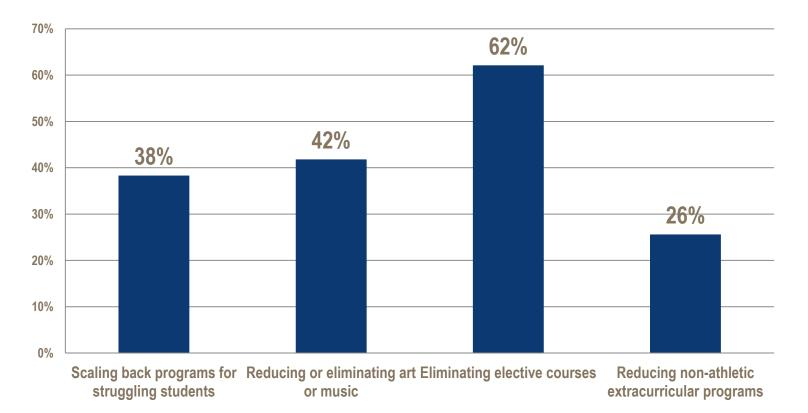
Local revenue per student fell by 5.8 percent.

#### Impact of Funding Losses

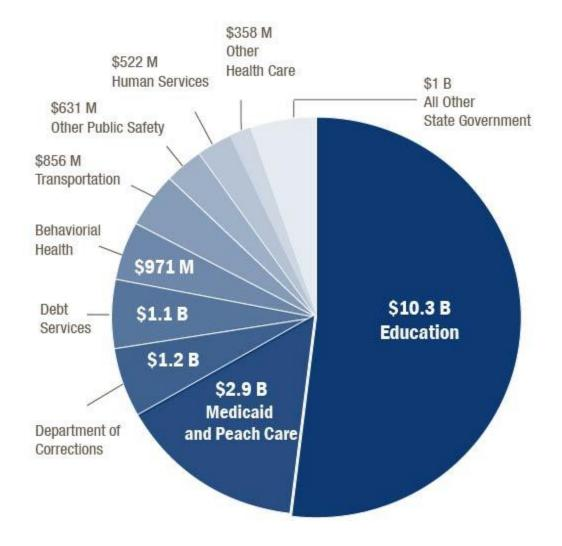
- 71 percent of responding districts cut the school year
- 95 percent increased class size
- About 70 percent have eliminated instructional support positions
- Nearly 80 percent have cut central office staff
- 82 percent are using reserve funds this year

#### **Impact of Funding Losses**

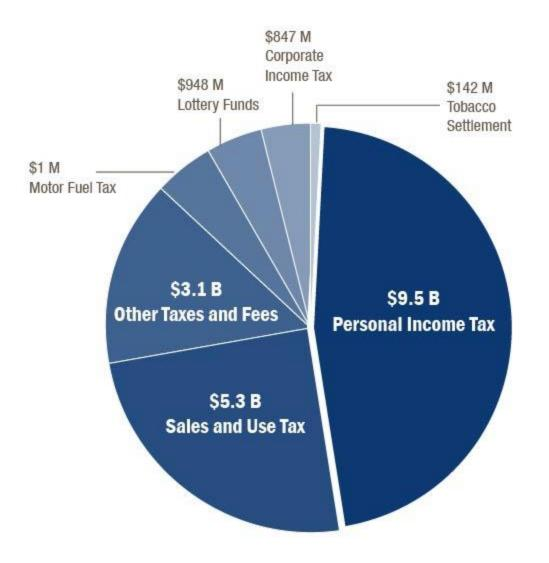
#### **Percent of Districts Reducing Programs**



### FY 2015 Budget (\$19.9 Billion)



#### **Revenue Sources**



#### Georgia Revenue by the Numbers

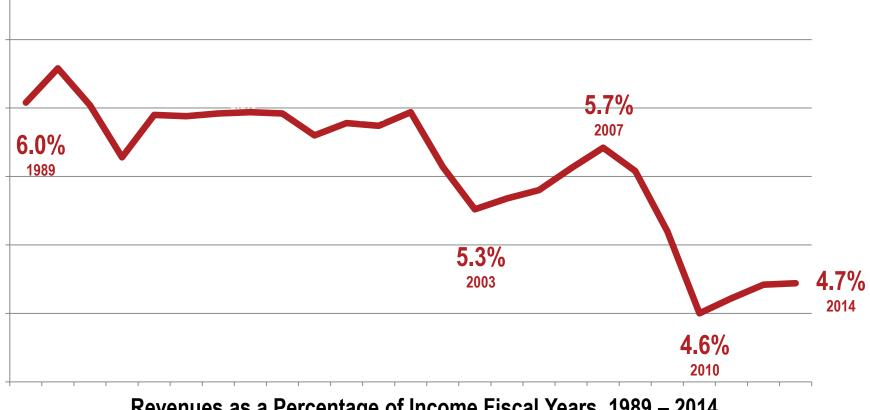
**49<sup>th</sup>** State tax revenue per person (2012)

**46<sup>th</sup>** State tax revenue as percentage of income (2012)

**46**<sup>th</sup>

State and local tax revenue per capita (2011)

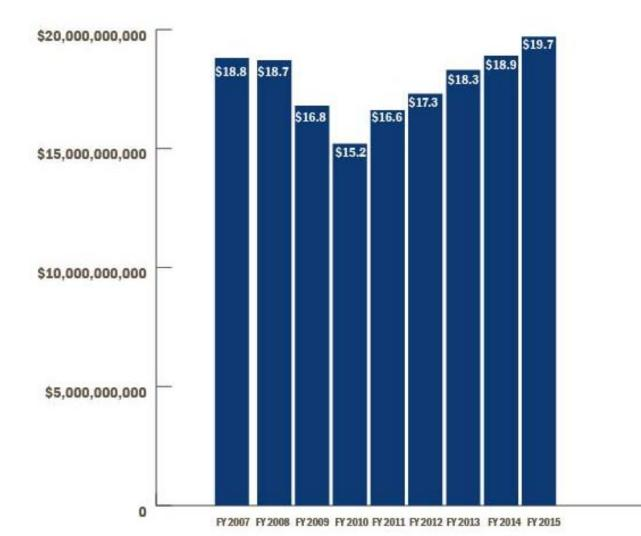
### Georgia Revenue as a Percentage of Income at Historic Low



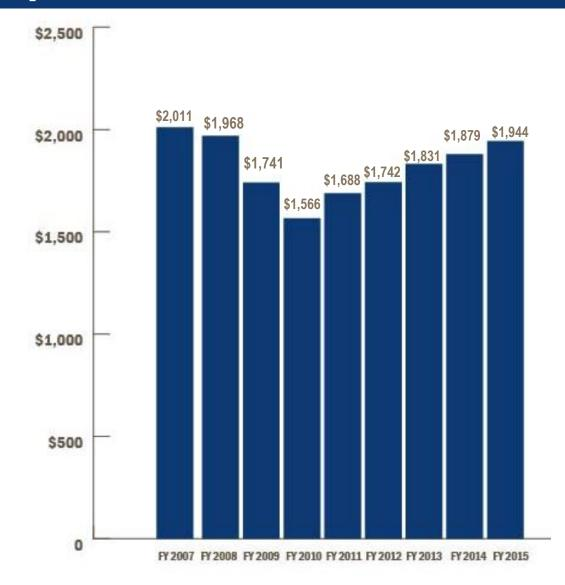
Revenues as a Percentage of Income Fiscal Years 1989 – 2014

#### **Revenues Finally Surpass 2007 Levels**

#### General and Motor Fuel Funds 2007-2015 Fiscal Years




#### Per Capita Revenues Still below 2007



# Total QBE Funding FY 2015 (\$514 Million)



## QBE Funding FY 2015 (\$480 Million)



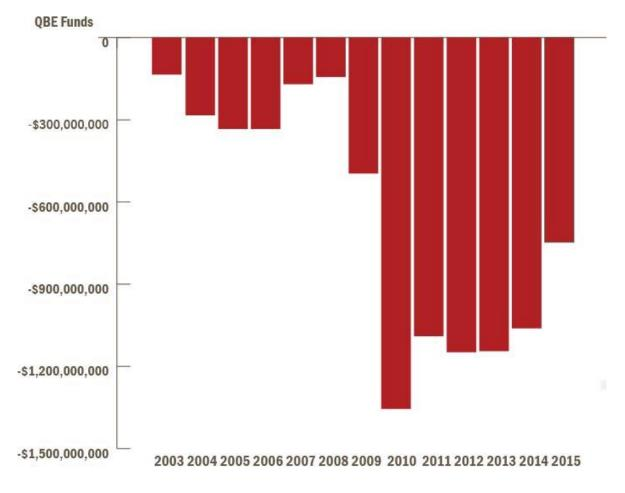
Partial Restoration K-12 Formula Cut Formula Growth (Enrollment and T&E)

Teacher Retirement System

Other

\$314 Million
\$100 Million
\$57 Million
\$9 Million

#### K-12 Formula Underfunded by \$747 Million in 2015



**Quality Basic Education Funds** 

# LET'S STAY CONNECTED

Please sign up for our electronic email alerts on our website, like us on Facebook and follow us on Twitter.

Claire Suggs, Senior Policy Analyst csuggs@gbpi.org

www.gbpi.org



www.facebook.com/gabudget

